An Attribute Precedence Graph Grammar and Tabular Forms

日本大学 有田 友和 (Tomokazu Arita) 日本大学 冨山 聖宣 (Kiyonobu Tomiyama)

Abstract This paper characterizes graph grammars which provide formal definition of program documentation tabular forms with respect to syntactic manipulation and mechanical drawing. We propose an attribute context-free graph grammar with 280 rewriting rules and 1248 attribute rules for ISO 6592 based nested program forms with 137 items. The grammar is shown to have precedence property [1] by 5376 relations over the marks. Furthermore, we consider context-sensitive graph grammars for tessellation tabular forms.

Keywords graph grammars, program documents, form layout.

1 Introduction

Graph grammars have been studied and utilized, by several authors, for their possible association with program diagrams, generation of general diagrams and computer aided design for the industrial objects. (see e.g. [1],[2])

This paper deals with tabular forms for program specification and its syntactic definition with respect to the mechanical drawing. Items in program specification documents were generally listed in [3]. The program specification documents are usually represented by tabular forms [5].

We came to notice that tabular forms can generally be represented by graphs. Thus, in this paper we regard the tabular forms as nested diagrams and represent nested diagrams by marked graphs.

In [1], Franck employed marked graphs for nested diagrams, introduced a precedence graph grammar for the marked graphs and formalized parsing of nested diagrams. Nishino [4] introduced an attribute graph grammar with respect to a drawing problem of tree-like diagrams and formalized transformation of tree-like diagrams. In [4], the drawing problems were specified by semantic rules of attributes. We have also studied syntactic and algorithmic manipulation of diagrams [6], [7] [8]. The purpose of this paper is to characterize graph grammars which provide formal definition of program specification forms with respect to syntactic manipulation and mechanical drawing.

2 Preliminaries

2.1 Program Documentation Language Hiform96

We introduce here a program documentation system called Hiform96 [6] based on ISO6592 [3].

The International Organization for Standardization issued a guideline in ISO6592

and described all items in program documentation in Annex A, B and C. Hiform96 includes all items defined in these Annexes. Hiform96 is defined by 17 types of forms. The Fig. 2.1 shows a Hiform96 program documentation form.

program name : hanoi_main	Δ.							
subtitle : hanoi	General document							
library code : cs - 2000 - 01	version: 1.0							
author : Tomokazu Arita	original release: 1999/12/22							
approver:	current release: 2000/01/28							
key words: Hanoi Tower	CR-code :							
scope : Fundamental								
variant :								
language: Java	software req.: JDK 1.2							
operation: Interactive batch realtime	hardware req. :							
references :								
function : 1. list and explanation of inp	ut data or parameter,							
2. list and explanation of out	put data or return value.							
list and explanation of input data.								
int n; [Number of Plates] String target; [Target Symbol] String work; [Working Symbol] String destination; [Destination Symbol]								
2. list and explanation of output data and	return value.							
output data: No. to be moved: So return value: void	ource Symbol -> Destination Symbol							
example :								
Example of Operation								
1. Example of operation								
hanoi(5, A, B, C)								
2. Example of Output								
1: A -> C								
2: A -> B 1: C -> B								
1: C-> B 3: A-> C								
1: B -> A								
1. 5 - 1.								

Fig. 2.1 A program documentation of Hiform96.

The order among tabular forms is defined by a context-free string grammar [5].

2.2 Nested Diagrams for Tabular Forms

We use a nested diagram as a formalization of a tabular form document. The following Fig. 2.2 illustrates the nested diagram that represents a tabular form.

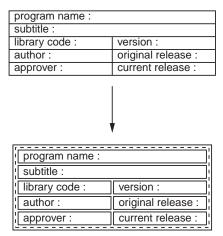


Fig. 2.2 A tabular form and its corresponding nested diagram.

2.3 Marked Graphs for Nested Diagrams

We introduce a marked graph for a nested diagram as an example. An edge label shows relations between items. 'lf' is the meaning of 'left of'. 'ov' is the meaning of 'over'. 'in' is the meaning of 'within'.

program name :

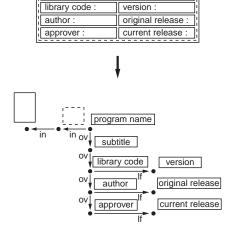


Fig. 2.3 A nested diagram shown in Fig 2.2 and its corresponding marked graph.

Definition 2.3.1 [1]. A marked graph is a

system (K, R, k, r) where K is a finite set of nodes, $K \neq \emptyset$, $R \subseteq K \times K$, $k : K \to V$ a mapping for marking the nodes, $r: R \to M$ a mapping for *labeling* the edges.

2.4 Context-Free Graph Grammar

We survey here context-free graph grammars [1] and precedence grammars [1]

Definition 2.4.1 [1]. A (context-free) production is a 4-tuple $p = (A, H, p^e, p^s)$, where A is a single node graph (the left-hand side of p), $H = (K_h, R_h, k_h, r_h)$ is a nonempty graph (the right-hand side of p), and p^e, p^s : $M \to K_h$ are partial functions where M is the set of all labels for edges.

Definition 2.4.2 [1]. A context-free graph grammar is a system GG = (V, T, M, P, S), where V is a finite set of alphabet, i.e. a set of symbols for labeling the nodes, $T \subset V$ is a set of the terminal symbols, M is a finite set of labels for the edges, P is a finite set of productions of the form $p = (A, H, p^e, p^s)$ explained above, $S \in V - T$ is the start symbol, i.e. the start graph for GG.

Notation 2.4.3 [1]. For $m \in M$ let

$$\dot{=}_{\mathbf{m}} \stackrel{def}{=} \left\{ (A,B) \middle| \begin{array}{l} A,B \in V \text{ and there} \\ \text{exists a rule with an} \\ \text{edge } (x,y) \text{ on the} \\ \text{right-hand side where} \\ x \text{ is labeled by } A, \\ y \text{ is labeled by } B \\ \text{and } (x,y) \text{ has label } m. \end{array} \right\}$$

$$\rightarrow_{\mathbf{m}} \stackrel{def}{=} \left\{ (A, B) \middle| \begin{array}{l} A, B \in V \text{ and there is a rule } p = (A, H, p^e, p^s) \\ \text{and } B \text{ is the label of the node } p^e(m) \text{ in } H \end{array} \right\}$$

$$\leftarrow_{\mathbf{m}} \stackrel{def}{=} \left\{ (B, A) \middle| \begin{array}{l} A, B \in V \text{ and there is} \\ \text{a rule } p = (A, H, p^e, p^s) \\ \text{and } B \text{ is the label of} \\ \text{the node } p^s(m) \text{ in } H \end{array} \right\}$$

Notation 2.4.4 [1]. For $m \in M$ let

 $\langle \mathbf{m} \stackrel{def}{=} \dot{=}_m \cdot \stackrel{+}{\rightarrow}_m$ $\geq_{\mathbf{m}} \stackrel{def}{=} \stackrel{+}{\leftarrow}_m \cdot \dot{=}_m$ $\langle \cdot \rangle_{\mathbf{m}} \stackrel{def}{=} \stackrel{+}{\leftarrow}_m \cdot \dot{=}_m \cdot \stackrel{+}{\rightarrow}_m$

where + denotes transitive closure.

Precedence relations are *conflictless* if and only if for every $m \in M$ the relations $<_m, \doteq_m, >_m$ and $<\cdot>_m$ are pairwise disjoint

Definition 2.4.5 [1]. A context-free graph grammar is called a precedence grammar if and only if (i) the precedence relations are conflictless. (ii) all rules are uniquely invertible. (iii) there is no reflexive nonterminal symbol in the grammar.

3 Attribute Precedence Graph Grammars for Hiform

3.1**Definitions for Attribute Graph** Grammar

We introduce an another type of graph grammars for formalization of tabular forms based on [1] and [4].

Definition 3.1.1 (cf. [1], [4]) An at $tribute\ graph\ grammar$ is a 3-tuple AGG = $\langle GG, Att, F \rangle$, where

- 1. GG = (V, T, M, P, S) is called an underlying context-free graph grammar of AGG. Each production p in P is denoted by p = (A, H, p^e, p^s) . Lab(H) denotes the set of all occurrences of the node symbols labeling the nodes in the graph H.
- 2. Each node symbol $X \in V$ of GG has two disjoint finite sets Inh(X) and Syn(X) of inherited and synthesized attributes, respectively. We denote the set of all attributes of nonterminal node symbols X by Att(X) = $Inh(X) \cup Syn(X)$. $Att = \bigcup_{X \in V} Att(X)$ is called the set of attributes of AGG. We assume that $Inh(S) = \emptyset$. An attribute a of X is denoted by a(X), and set of possible values of a is denoted by V(a).
- 3. Associated with each production p = $(X_0, H, p^e, p^s) \in P$ is a set F_p of semantic rules which define all the attributes in $Syn(X_0) \cup \bigcup_{X \in Lab(H)} Inh(X)$. A semantic rule defining an attribute $a_0(X_{i_0})$ has the form $a_0(X_{i_0}) := f(a_1(X_{i_1}), ..., a_m(X_{i_m})),$ $0 \le i_j \le |Lab(H)|, X_{i_j} \in Lab(H), 0 \le j \le$ m. Here |Lab(H)| denotes the cardinality of the set Lab(H), and f is a mapping from $V(a_1(X_{i_1}) \times ... \times a_m(X_{i_m}))$ into $V(a_0(X_{i_0}))$. In this situation, we say that $a_0(X_{i_0})$ depends on $a_j(X_{i_j})$ for $j, 1 \leq j \leq m$ in p. The set $F = \bigcup_{p \in P} \overline{F}_p$ is called the set of semantic rules of AGG.

Definition 3.1.2 An attribute graph grammar $AGG = \langle GG, Att, F \rangle$ is an attribute precedence graph grammar (APGG) iff GG is a precedence graph grammar.

3.2 An Attribute Precedence Graph Grammar for Hiform

The characterized forms are called Hiform2000.

The grammar which formalizes Hiform 2000 is called Hiform Attribute Graph Grammar(HFAGG). We show productions of HFAGG in Table 3.1. HFAGG consists of 280 productions. The mark of the start graph is "[struct]".

We also construct 1248 semantic rules of HFAGG as shown in Table 3.1.

Proposition 1. The grammar HFAGG above is an attribute precedence graph grammar.

Proof. We can construct 5376 relations over the marks in HFAGG as shown in Table 3.2. The relation are shown to be pair-wise disjoint.

Remark. We can implement a linear time parser[1] for the underlying graph grammar of HFAGG.

The Layout Problem of Hiform 3.3

Layout problems of nested diagrams are solved by attribute evaluation [4]. We use attributes which are x, y, width and height. Symbols x and y are used to calculate xcoordinate and y coordinate, respectively. And width and height are also used to calculate width and height, respectively.

Proposition 2. Attributes in HFAGG are evaluated in linear time.

4 **Tessellation Forms**

We propose an attribute graph grammar We consider here tessellation forms that which characterize the Hiform documents. represent tables such as symbol tables. We

No.	Production	Semantic rule								
1	$[struct]_0 := \frac{1}{1} [innerstruct]_2$	x(1)=0 width(0) = width(2) y(1)=0 height(0) = height(2)								
	in in	x(2)=x(1) y(2)=y(1)								
2	[innerstruct] ₀ := in [head] ₁ ov [body] ₂	$ \begin{array}{lll} x(1) \! = \! x(0) + Mleft & width(0) = Mleft + Mright \\ y(1) \! = \! y(0) + Mtop & + max(width(1), width(2)) \\ x(2) \! = \! x(1) + Mleft & height(0) \\ y(2) \! = \! y(1) & + height(1) \! + \! Mcen + Mbottom \end{array} $								
	[head] HEAD 1 [head root]									
H1	in,ov in in	height(0)=height(2) x(2)=x(1) + HMleft +HMtop+HMbottom y(2)=y(1) + HMtop								
H2	ov [head root] ov [head row]	x(1)=x(0) width(0) = y(1)=y(0) max(width(1),width(2)) x(2)=x(1) height(0)=								
1112	o.= iii) ov [head root] ₂	y(2)=y(1) height(1)+height(2)								
НЗ	ov [head root] := i ov [head row] 1	x(1)=x(0) width(0) = width(1) y(1)=y(0) height(0)= height(1)								
Н4	ov [head row] := [head column] 1	x(1)=x(0) width(0) = width(1) y(1)=y(0) height(0)= height(1)								
Н5		$ \begin{array}{lll} x(1) \! \! = \! \! x(0) & \! \! width(0) = \\ y(1) \! \! = \! \! \! y(0) & \! \! width(1) \! \! + \! width(2) \! \! + \! HSh \\ x(2) \! \! = \! \! \! \! x(1) & \! \! \! \! \! \! \! \! \! \! \! \! \! \! \! \! \! \! $								
Н6	ov.lf [head column]:= ov.lf head scalar] in.ov	x(1)=x(0) width(0) = width(1) y(1)=y(0) height(0)= height(1)								
Н7	ov,if [head scalar] = Program Name in,ov,if	x(1)=x(0) width(0) = WIDTH_pname y(1)=y(0) height(0)= HEIGHT_pneme								

Table 3.1 Productions of HiForm Attribute Graph Grammar (HFAGG).

Right					[innerstruct]			head]	1	HEAD		[body]			
Left	in	OV	lf	in	OV	lf	in	OV	lf	in	OV	lf	in	OV	lf	
[innerstruct]	≐															
[head]	۸													±		
HEAD	Α.													۵		
[body]	П												П			

	Program Name			[head scalar]			[head column]			[head row]			[head root]			Head		
Left	in	OV	lf	in	OV	lf	in	OV	lf	in	OV	lf	in	OV	lf	in	OV	- If
Program Name		<>	%		<>	%		\$	۸					۸		٧		
[head scalar]		<>	<		<>	⋖		⊹	÷		᠅			>		>		
[head column]		<>			<>			⊹			➾			۶		۶		П
[head row]		<			٧			۳			<			÷		φ.		
[head root]																÷		
Head																		

Table 3.2 Precedence relations in HFAGG.

note that ISO6592 does not issue about any symbol tables. We introduce an attribute NCE context-sensitive graph grammar that generates tessellation forms.

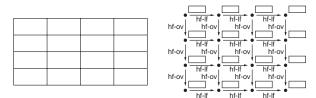


Fig. 4.1 A tessellation form and its corresponding marked graph.

4.1 NCE Graph Grammars

 Σ is the alphabet of node labels. Γ is the alphabet of edge labels. The set of all (concrete) graphs over Σ and Γ is denoted $GR_{\Sigma,\Gamma}$

A graph with (neighborhood controlled) embedding over Σ and Γ is a pair (H, C) with $H \in GR_{\Sigma,\Gamma}$ and $C \subseteq \Sigma \times \Gamma \times \Gamma \times V_H \times \{in, out\}$. C is the connection relation of (H, C), and each element $(\sigma, \beta, \gamma, x, d)$ of C (with $\sigma \in \Sigma$, $\beta, \gamma \in \Gamma$, $x \in V_H$, and $d \in \{in, out\}$ is a connection instruction of (H, C)

The set of all graphs with embedding over Σ and Γ is denoted $GRE_{\Sigma,\Gamma}$.

Definition 4.1.1 [9]. An edNCE grammar is a tuple $G = (\Sigma, \Delta, \Gamma, \Omega, P, S)$, where Σ is the alphabet of node labels, $\Delta \subseteq \Sigma$ is the alphabet of terminal node labels, Γ is the alphabet of edge labels, $\Omega \subseteq \Gamma$ is the alphabet of final edge labels, P is the finite set of productions, and $S \in \Sigma - \Delta$ is the initial nonterminal. A production is of the form $X \to (D, C)$ with $X \in \Sigma - \Delta$ and $(D, C) \in GRE_{\Sigma,\Gamma}$.

4.2 A Context-sensitive Attribute Graph Grammar for Tessellation Forms

We consider here an edNCE contextsensitive graph grammar for tessellation forms. We extend edNCE graph grammars and introduce a context-sensitive attribute graph grammar called an attribute NCE graph grammar. We show productions of an attribute NCE graph grammar TFAGG in Fig. 4.2 for tessellation forms.

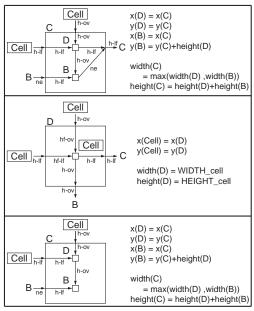


Fig. 4.2 Productions of TFAGG.

5 Conclusion

We suggested a graph grammar that characterizes ISO6592 based program documentation forms with respect to both the logical and visual structures. We are now developing a software documentation system utilizing our suggested approach in this paper.

Acknowledgment We thank Professor K.

Sugita of Tokai University, Professor K. Tsuchida of Toyo University, and Professor T. Yaku of Nihon University for valuable suggestions. We also thank Mr. S. Kanai's advice in the course of preparing the manuscript.

References

- Reinhold Franck, A Class of Linearly Parsable Graph Grammars, Acta Infomatica 10, 175-201 (1978)
- [2] G. Engels, R. Call, M. Nagl, et al., Software specification using graph grammars, Computing 31, 317-346 (1983)
- [3] ISO6592-1985, Guidelines for the documentation of computer-based application systems, (1985)
- [4] T. Nishino, Attribute Graph Grammars with Applications to Hichart Program Chart Editors., Advances in Software Science and Technology 1, 426-433 (1989)
- [5] K. Sugita, Y. Adachi, Y. Miyadera, K. Tsuchida and T. Yaku, Proc. of Advanced Software Mechanisms for Computer-Aided Instruction information Literacy APEC-CIL'97, (1997)
- [6] K. Sugita, A. Adachi, Y. Miyadera, K. Tsuchida and T. Yaku, A visual programming environment based on graph grammars and tidy graph drawing, Proc. Internat. Conf. Software Engin. (ICSE '98) 20-II, 74-79 (1998)
- [7] A. Adachi, T. Tsuchida and T. Yaku, Program visualization using attribute graph grammars, CD-ROM Book, IFIP World Computer Congress 98, (1998)
- [8] Y. Adachi, K. Anzai, K. Tsuchida and T. Yaku, Hierarchical program diagram editor based on attribute graph grammar, Proc. IEEE COMPSAC 21, 205-213 (1996)
- [9] Grsegorz Rozenberg (Ed.), Handbook of Graph Grammar and Computing by Graph Transformation, World Scientific Publishing (1997).